SCHOOL OPENING 2021-2022



RETURNING TO **LEARNING** DURING A PANDEMIC

Q Data

Communication

Flexibility



CURRENT CASE COUNTS BY BUILDING

WWPS COVID-19 Cases as of September 27, 2021

Updated Dashboard will be posted daily

| WWPS School Building | Active # of Students Confirmed Positive or Probable | Active # of Staff Confirmed Positive or Probable | Active % of Building Population Confirmed Positive or Probable | Active # of Students in Quarantine | Active # of Staff in Quarantine | Active % of Population in Quarantine | Cumulative # of Positive/Probable Cases since 9.7.2021 |
|--------------------------------|---|---|---|--|---------------------------------------|--|---|
| Briarwood Elementary | 0 | 1 | 0.27% | 0 | 1 | 0.27% | 1 |
| Enterprise High School | 0 | 0 | 0.00% | 0 | 0 | 0.00% | 0 |
| Pinewood Elementary | 0 | 1 | 0.28% | 0 | 1 | 0.28% | 1 |
| Warren Woods Education Center | 0 | 0 | N/A | 0 | 0 | N/A | 0 |
| Warren Woods Middle School | 3 | 0 | 0.37% | 49 | 0 | 6.11% | 5 |
| Warren Woods-Tower High School | 15 | 0 | 1.18% | 51 | 0 | 4.01% | 32 |
| Westwood Elementary | 1 | 1 | 0.33% | 27 | 1 | 4.64% | 4 |

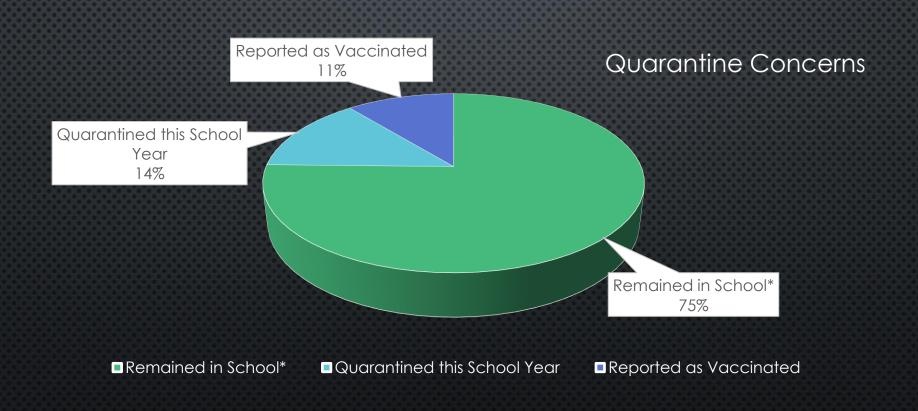
CONCERNS WARRANT CHANGE @ WWT

WWPS COVID-19 Cases as of September 17, 2021

Updated Dashboard will be posted daily by 6:00PM

| WWPS School Building | Active # of Students Confirmed Positive or Probable | Active # of Staff Confirmed Positive or Probable | Active % of Building Population Confirmed Positive or Probable | Active # of Students in Quarantine | Active # of Staff in Quarantine | Active % of Population in Quarantine | Cumulative # of Positive/Probable Cases since 9.7.2021 |
|--------------------------------|---|---|--|--|---------------------------------------|--|---|
| Briarwood Elementary | 1 | 0 | 0.27% | 4 | 0 | 1.07% | 1 |
| Enterprise High School | 0 | 0 | 0.00% | 0 | 0 | 0.00% | 0 |
| Pinewood Elementary | 0 | 0 | 0.00% | 0 | 0 | 0.00% | 0 |
| Warren Woods Education Center | 0 | 0 | N/A | 0 | 0 | N/A | 0 |
| Warren Woods Middle School | 1 | 1 | 0.25% | 28 | 1 | 3.62% | 2 |
| Warren Woods-Tower High School | 15 | 0 | 1.18% | 151 | 0 | 11.86% | 15 |
| Westwood Elementary | 0 | 0 | 0.00% | 0 | 0 | 0.00% | 0 |

TOTAL NUMBER OF **QUARANTINES** @ WWT SINCE SEPTEMBER 7, 2021



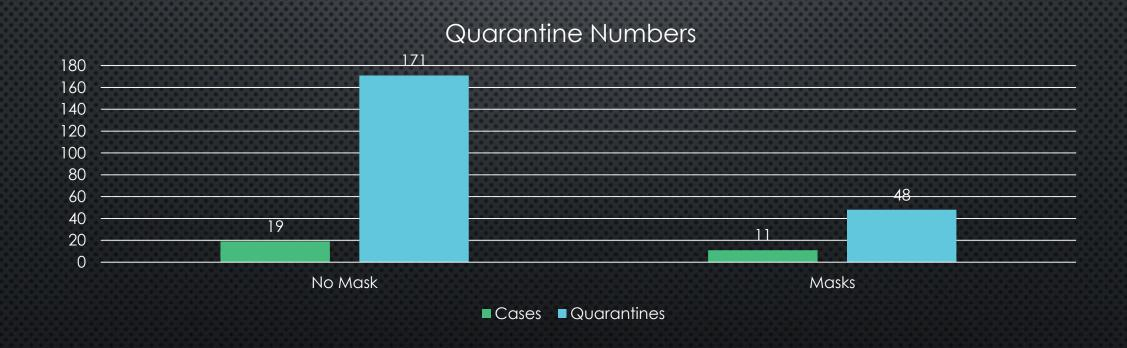
CLOSE CONTACT POSITIVITY

WWPS Close Contact Testing Positive

| WWPS School Building | Cumulative # of Positive/Probable Cases since 9.7.2021 | Cumulative # of Students placed in Quarantine | Cumulative # of Students placed in Quarantine who Test Positive | Percentage of Close Contacts Tesing Positive |
|--------------------------------|--|---|--|--|
| Briarwood Elementary | 1 | 6 | 0 | 0 |
| Enterprise High School | 0 | 0 | 0 | 0 |
| Pinewood Elementary | 1 | 0 | 0 | 0 |
| Warren Woods Education Center | 0 | 0 | 0 | 0 |
| Warren Woods Middle School | 5 | 82 | 1 | 1% |
| Warren Woods-Tower High School | 32 | 219 | 11 | 5% |
| Westwood Elementary | 4 | 46 | 0 | 0 |

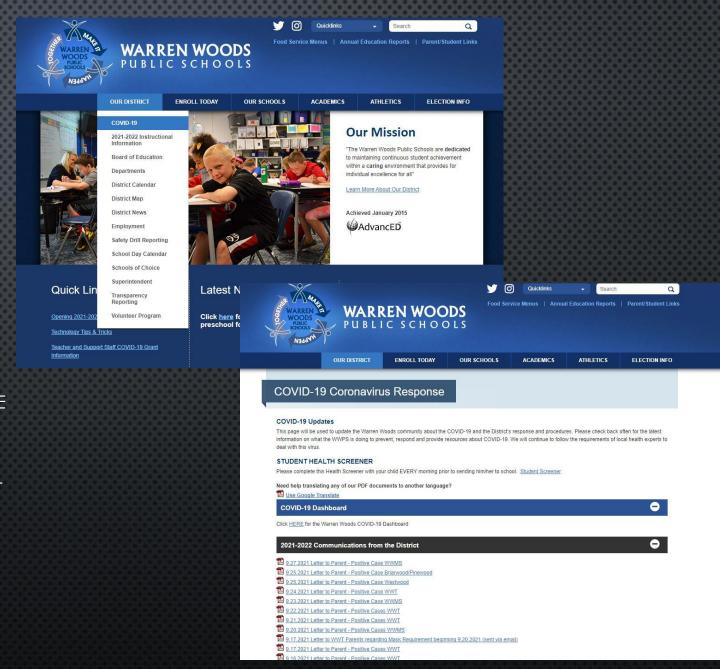
as of September 27, 2021

CLOSE CONTACT CASES COMPARING MASK REQUIREMENT



COMMUNICATION

- LETTER TO FAMILIES ON 9.13.2021 EXPLAINING QUARANTINE GUIDELINES AND NOTIFICATION PROTOCOLS
 - Close contact will get call and email
 - ALL OTHER FAMILIES CAN FIND COUNTS ON WEBPAGE
- LETTER TO WWT FAMILIES ON 9.17.2021
 REGARDING MASK REQUIREMENT BEGINNING
 9.20.2021
- EVERY CASE, ALONG WITH THE NAMES AND CONTACT INFORMATION OF CLOSE CONTACTS, ARE SHARED WITH THE MACOMB COUNTY HEALTH DEPARTMENT WITHIN 24 HOURS OF NOTIFICATION.
- MANY DAYS, ALL ADMINISTRATORS DO IS CONTACT TRACE, MAKE CALLS, AND REPORT CASES/CLOSE CONTACTS.
- MEETINGS CONTINUE AT LEAST WEEKLY WITH THE MCHD WITH REGARD TO OUR NUMBERS AND PROCEDURES.





TO OUR STUDENTS, FAMILIES, AND STAFF FOR WORKING TOGETHER TO KEEP EVERYONE SAFE AND IN SCHOOL.

SPECIAL THANKS TO OUR ADMINISTRATIVE TEAM FOR THEIR COUNTLESS HOURS AND DILIGENT REPORTING.